

Free-electron properties of metals under ultrafast laser-induced electron-phonon nonequilibrium: A first-principles study

Emile Bévillon, Jean-Philippe Colombier, Vanina Recoules, Razvan Stoian

▶ To cite this version:

Emile Bévillon, Jean-Philippe Colombier, Vanina Recoules, Razvan Stoian. Free-electron properties of metals under ultrafast laser-induced electron-phonon nonequilibrium: A first-principles study. Physical Review B: Condensed Matter and Materials Physics (1998-2015), 2014, 89, pp.115117. 10.1103/PhysRevB.89.115117. ujm-00961655v1

HAL Id: ujm-00961655 https://ujm.hal.science/ujm-00961655v1

Submitted on 20 Mar 2014 (v1), last revised 3 Apr 2014 (v2)

HAL is a multi-disciplinary open access archive for the deposit and dissemination of scientific research documents, whether they are published or not. The documents may come from teaching and research institutions in France or abroad, or from public or private research centers.

L'archive ouverte pluridisciplinaire **HAL**, est destinée au dépôt et à la diffusion de documents scientifiques de niveau recherche, publiés ou non, émanant des établissements d'enseignement et de recherche français ou étrangers, des laboratoires publics ou privés.

First-principles study of metal free electron properties under ultrafast laser-induced electron-phonon nonequilibrium

E. Bévillon, ¹ J.P. Colombier, ^{1,*} V. Recoules, ² and R. Stoian ¹ Laboratoire Hubert Curien, UMR CNRS 5516, Université de Lyon, Université Jean-Monnet 42000, Saint-Etienne, France ² CEA-DIF, 91297 Arpajon, France (Dated: March 20, 2014)

The electronic behavior of various solid metals (Al, Ni, Cu, Au, Ti and W) under ultrashort laser irradiation is investigated by means of density functional theory. Successive stages of extreme nonequilibrium on picosecond timescale impact the excited material properties in terms of optical coupling and transport characteristics. As these are generally modelled based on the free electron classical theory, the free electron number is a key parameter. However, this parameter remains unclearly defined, and dependencies on the electronic temperature are not considered. Here, from first-principles calculations, density of states are obtained with respect to electronic temperatures varying from 10⁻²K to 10⁵K. Based on the concept of localized or delocalized electronic states, temperature dependent free electron numbers are evaluated for a series of metals covering a large range of electronic configurations. With the increase of the electronic temperature, we observe strong adjustments of the electronic structures of transition metals, that are related to variations of electronic occupation in partly localized d-bands, via change in electronic screening and electron-ion effective potential. The electronic temperature dependence of nonequilibrium density of states have consequences on electronic chemical potentials, free electron numbers, electronic heat capacities and electronic pressures. These electronic thermodynamic properties are computed and discussed, these data can serve as a base to derive energetic and transport properties allowing the description of excitation and relaxation phenomena caused by rapid laser action.

PACS numbers: 81.40.-z,79.20.Ds,72.15.Lh

I. INTRODUCTION

The dynamics of laser-excited materials is an area of intense research as diagnostics of laser-matter experiments can be discussed by back-tracking the transient properties of the irradiated material. Particularly, the primary phenomena of transient electronic excitation and energy transport are of utmost importance. Irradiating a metal by a short laser pulse (~ 100 fs) can lead to a significant rise of the electronic temperature with respect to the ionic lattice as the energy of the laser pulse can be deposited before the material system starts dissipating energy by thermal or mechanical ways. The electronic excitation can affect both electronic and structural properties of the solid, impacting optical coupling, transport and phase transition. The confinement of the absorbed energy at solid density pushes the matter into an extreme nonequilibrium state and new thermodynamic regimes are triggered. The interplay between the ultrafast excitation and the material response still requires a comprehensive theoretical description for highly excited solid materials including in particular the excitation-dependent band structure evolution as this influence the response to laser action. Recent advances in studying processes induced by short laser pulses have revealed the determinant role of primary excitation events. Their accurate comprehension is necessary to correctly describe ultrafast structural dynamics, 2,3 phase transition, 4,5 nanostructure formation,⁶ ablation dynamics,^{7,8} or strong shock propagation.⁹ In such nonequilibrium conditions, conduction electrons participating to energy exchange are expected to evolve in time, depending on the excitation degree. They largely determine the material transient properties and transformation paths. In this context, they are a crucial parameter required to describe complex ultrafast phenomena involving relaxation of excited states. Particularly, pure electronic effects (population and band distribution) determining transient coefficients before structural transition set in are of interest and we will follow excitation influence in the from of nonequilibrium electronic temperature.

At the very beginning of the irradiation process, excited electrons are unhomogeneously distributed within the electronic band structure of the materials. By collisions and energy transfer, they fastly reach a Fermi-Dirac distribution. The electronic subsystem is thermalized and the concept of electronic temperature (T_e) can be applied. Mueller et al. have recently shown that the electron subsystem thermalizes within a characteristic time τ in the range of tens of femtoseconds for T_e larger than 10⁴K.¹¹ Then, a first relaxation channel is the energy transfer between electronic and vibrational excitations. This is commonly described by a two temperature model (TTM)^{12,13} based on the assumption that the occupation of electronic and phonons states can be separately described by two effective temperatures, the electronic T_e and the ionic temperature T_i . In standard approach, energy transfer between electrons and ions can be modeled by the product of the electron-phonon coupling parameter γ and the temperature difference. This relaxation

occurs in the picosecond timescale. ¹⁴ Thus, there exists a period of time where the ionic temperature remains low while electrons fastly reach a thermalized state of high electronic temperature. In this case, strong alteration of electronic properties preceds structural transformation, with consequences on the efficiency of energy deposition. Such nonequilibrium states can be modelled in the framework of first-principles calculations, by interrogating the electronic influence at various degrees of electronic heating, while disregarding in a first approximation, the ionic temperature effects by setting $T_i = 0$ K.

Experimentally, excited solids in steady-state cannot be created and thermal nonequilibrium data in these particular conditions are difficult to be determined from integrated or time-resolved measurements. 15-17 In such complex conditions, simple estimations and models are used to access the behavior of intrinsic material properties. A strong need then exists to perform multiscale calculations both in space and in time, capable of replicating the observed behaviors and to predict material response under excitation. Most of the macroscopic models and behavior laws are based on the picture of free electrons commonly used to describe metals or even dielectric dynamics under laser irradiation. 1,3,13,18 Ab initio microscopic calculations can supply macroscopic approaches (optical, thermal, hydrodynamical or mechanical) with implicit dependence on material properties and electronic band structures. Since the density of free electrons n_e is not an observable variable in a quantum mechanical perspective, its dynamics in thermally excited solids remains poorly explored whereas the transport parameters and measurable dynamics are commonly depicted and fitted by laws depending on n_e .

It has already been shown in previous works that electronic structures determine the thermodynamic functions and scattering rates of the heated electron subsystem. 19 This work analysis and extends the largely used electronic thermodynamic properties derived from the free electron gas model by interrogating the evolution of the free carriers. This model, based on the assumption of free and non-interacting electrons, works satisfactory in case of simple metals (Na, Mg, Al...). However it cannot encompass the complexity observed for transition metals, where d-electrons with higher degree of localization than sp-electrons can still participate to optical processes. Moreover, it has already been shown that the increase of the electronic temperature strongly affects the shape of the d-band.⁵ Under such strong modifications of the electronic systems, it is important to correctly extract from these calculations an effective free electron number per atom N_e classically defining $n_e = N_e n_i$. This effective parameter can have importance whenever experimental optical or thermal properties are derived and used to extract other parameters such as temperature, stress or conductivity from a nonequilibrium solid. The objective of the investigations presented here is to quantify the effects of thermal activation energy $\sim k_B T_e$ around Fermi energy on N_e consistently with a rigorously calculated band-structure accounting for Fermi smearing and d-band shifting within the range of $0.01 \le T_e \le 10^5 \text{K}$.

We report results from a systematic study on DOS energy broadening performed on a free electron like metal (Al) and on transition metals (Ni, Cu, Au, W and Ti), some of them with noble character. Section II is devoted to the calculation and procedure details. In section III, DOS dependence on the electronic temperature is discussed. We focus on the observable energetic shift and narrowing of the d-band and the implications on the chemical potential. Finally, in order to obtain the electron density relevant to light absorption, heat flux, or mechanical stress induced by electronic heating, an estimation of the number of free electron per atom, based on delocalized states considerations, is calculated at all electronic temperatures and discussed for all metals in Section IV. Concluding remarks on the effects of n_e evolution on energetic and transport parameters, especially on electronic pressure and electronic heat capacity are made in section V.

II. CALCULATIONS DETAILS

Calculations were done in the framework of the density functional theory (DFT), 20,21 by using the Abinit $package^{22-24}$ which is based on a plane-waves description of the electronic wave functions. Projector augmentedwaves atomic data^{25–27} (PAW) are used to model nucleus and core electrons, and the generalized gradient approximation (GGA) in the form parameterized by Perdew, Burke and Ernzerhof²⁸ or the local density approximation (LDA) functional developed by Perdew and Wang.²⁹ were considered for the exchange and correlation functional. The Brillouin zone was meshed with Monkhorst-Pack method, ³⁰ with a $30 \times 30 \times 30$ k-point grid. From the studied metals, only Ni is expected to have ferromagnetic properties, but our calculations showed that magnetic properties vanish above $T_e = 1.5 \times 10^3 \text{K}$, thus, all calculations were done without using spin-polarized methods. To ensure high accuracy of calculations, lattice parameters were relaxed up to the stress goes beyond 10^{-4} eV/Å, with a cutoff energy of 40 Ha.

Al, Ni, Cu, Au, Ti, W cristallize in different phases depending on the environment conditions. In the present study, structures at ambiant temperature and pressure are considered, namely: face-centered cubic (FCC, space group $Fm\bar{3}m$, 225) structure for Al, Ni, Cu and Au; hexagonal close-packed (HCP, space group $P6_3/mmc$, 194) structure for Ti; and body-centered cubic (BCC, space group $Im\bar{3}m$, 229) structure in the case of W. Theoretical lattice parameters and bulk moduli are provided in Table I and compared to experimental data. A good agreement is found on lattice parameters as well as on bulk moduli, confirming the reliability of these PAW atomic data. The theoretical lattice parameters are used to calculate electronic density of states.

To model laser irradiation effects, we consider

Elt	XC Functionals	Elec. Struc.	Chem. Struc.	l_{th}	l_{exp}	Rel. Err.	B_{th}	B_{exp}	Rel. Err.			
Al	GGA	$3s^23p^1$	FCC	4.04	4.05	-0.4	81	76	6			
Ni	GGA	$3d^84s^2$	FCC	3.51	3.52	-0.3	193	180	7			
Cu	GGA	$3d^{10}4s^1$	FCC	3.64	3.61	0.6	137	140	-2			
Au	LDA	$5d^{10}6s^1$	FCC	4.05	4.08	-0.7	184	220	-19			
Ti	GGA	$3s^23p^64s^23d^2$	HCP (a,b)	2.93	2.95	-0.6	112	110	2			

4.66

3.18

HCP (c)

BCC

TABLE I. Electronic structure of atoms and theoretical, experimental and relative error (%) of lattice parameters (Å) and bulk moduli (GPa) of metal phases at ambiant conditions.

timescales where the electrons are thermalized and their distribution can be described by electronic temperatures. Calculations were done with T_e ranging from 10^{-2} K to 10^5 K. If low T_e does not strongly impact the population of electronic states, high T_e may depopulate significantly semicore states and populate high energy states. According to this observation, special care has been taken in order to ensure that the lowest and the highest electronic states are weakly impacted by changes of electronic population. Concerning depopulation of low energy states, Al, Ni, Cu and Au are modelled without semicore states since they are located at low energy and would not be severely impacted even at high T_e . In case of Ti and W, the PAW atomic data already include semicore states as they are high in energy and they significantly improve the description of material properties. Concerning the population of high energy states, we emphasize that with a number of 40 bands per atom, we ensure that the population of the highest empty bands at high T_e remains low enough to keep the accuracy of our calculations.

 $5s^25p^64f^{14}5d^46s^2$

W

GGA

III. T_e EFFECT ON DENSITY OF STATES

The following discussion is based on the precise determination of the electronic density of states of all the considered metals. Calculations were performed at twelve different electronic temperatures, from 10^{-2} to 10^5 K, with a denser mesh up to 10^4 K. The DOS and associated Fermi-Dirac electronic distribution functions of the discussed metals are shown in Fig. 1 at the electronic temperatures of 10^{-2} , 10^4 and 5×10^4 K. The electronic density of states is defined up to a constant value of the potential and the representation on an absolute energy scale is a matter of convenience. Here, for simplicity, the beginning of the valence band of the DOS was set at 0 eV. This displacement is found to be almost independent on T_e . According to this representation, the number of valence electrons N_e^v can be expressed as:

$$N_e^v = \int_0^\infty g(\varepsilon, T_e) f(\varepsilon, \mu, T_e) \, d\varepsilon, \qquad (1)$$

where $g(\varepsilon)$ is the DOS and $f(\varepsilon, \mu, T_e)$ is the Fermi-Dirac distribution $(f(\varepsilon, \mu, T_e))$ =

$$\{\exp[(\varepsilon - \mu(T_e))/(k_b T_e)] + 1\}^{-1}$$
.

-0.6

0.7

295

310

-5

4.69

3.17

If we first focus the discussion on the DOS obtained at $T_e=0$ K, we can notice that they all are similar to previous works.^{5,19,31} For Al, the DOS adopts the shape of square root function of the energy, characteristic for a free electron like metal. With transition metals, the d-band appears with a typical d-block having a much higher density. This d-block is filled or almost filled in case of Ni. Cu and Au, while the filling is roughly 1/3 and 1/2 in the case of Ti and W as showed by the location of the Fermi energy. Generally speaking, the d-bands are narrow in the case of Ni, Cu and Au since almost all d-states are filled, which leads to a weak and non-directional character of the d-bonding.³² At the opposite, they are much more expanded with the presence of pseudo-gaps in the case of Ti and W, exhibiting a stronger and more directional d-bonding.³²

A. Shift and shrinking of the *d*-block

Density of states exhibit different dynamics when the electronic temperature increases. In the case of Al for example, the DOS is almost insensitive to T_e . This constant behavior of the electronic structure was already noticed in Ref. [5]. On an other hand, transition metals exhibit more complex DOS due to the presence of d-bands. Metals with d-block fully or almost fully occupied by electrons (Ni, Cu and Au) exhibit a shrinking and a strong shift of the d-block toward lower energies when T_e increases. On the contrary, metals with partially filled d-block (Ti and W) exhibit an expansion and a shift toward higher energies of their d-block when T_e is increased. In order to quantify these phenomena, we show in Fig. 2 the relative change of the d-block center $[\Delta \varepsilon_d(T_e) = \varepsilon_d(T_e) - \varepsilon_d(0)]$ as well as the relative change of the d-block width $[\Delta W_d(T_e) = W_d(T_e) - W_d(0)]$ with T_e . For simplicity, they are deduced by considering a rectangular band model, whose sides are evaluated from the side slope of the electronic density surrounding the dblock. Then, the d-block center and width are estimated as $\varepsilon_d(T_e) = (\varepsilon_d^r + \varepsilon_d^l)/2$ and $W_d(T_e) = \varepsilon_d^r - \varepsilon_d^l$, where r and l superscripts correspond to the right and left sides of the rectangle.

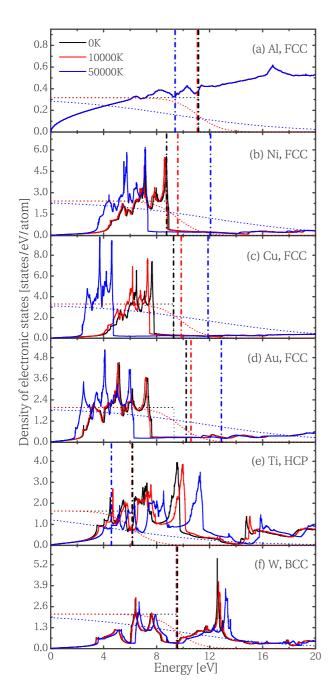


FIG. 1. (color online). Electronic density of states (solid lines), associated Fermi-Dirac distribution functions (dotted lines), and corresponding electronic chemical potential (dashed lines), for all studied metals. Data for the following electronic temperatures are shown: $10^{-2} \rm K$ (black), $10^4 \rm K$ (red) and $5 \times 10^4 \rm K$ (blue) curves.

The *d*-block modifications observed here for Au were already reported in Ref. [5], with an explanation of the phenomenon based on changes of the electronic screening. When an electronic temperature is applied, the depopulation of 5*d*-block leads to a decrease of the electronic

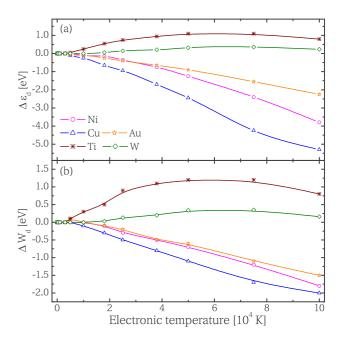


FIG. 2. (color online). Relative changes of the d-block center (a) and width (b) with the electronic temperature, for all studied transition metals.

screening which makes the effective electron-ion potential more attractive. The consequence is a global shift of the electronic states toward lower energies. A similar effect likely occurs in the case of Ni and Cu even if the depopulation is now concerning 3d-electrons instead of 5d as in Au. Considering the shift toward higher energies and extension of the d-block in case of Ti and W, one should expect an increase of the screening effect with the augmentation of T_e for these two metals. To validate this assumption, the change of the number of d-electrons ΔN_d and the changes of Hartree energies ΔE_{Ha} as a marker of electronic localization have been evaluated and are presented in Fig. 3. The observations are discussed below.

Except the case of Al, all considered metals have electronic configurations in the form of $(n-1)d^x n s^y$. Since the main quantum number characterizes the diffuse nature of an orbital, d-orbitals are more localized and overlap less than sp-ones. Consequently, the resulting d-band is confined energetically with higher density of state. Electrons occupying this band are also experiencing spatial localization. Thus, one can expect that changes in the electronic screening mainly come from changes of the electronic occupation of this d-band. To gather deeper insight, we computed the number of d-electrons from integrations of angular-momentum projected DOS, and we plotted ΔN_d as a function of T_e in Fig. 3a. As expected, ΔN_d decreases for Ni, Cu and Au. T_e depopulates the d-band, which leads to a decrease of electronic screening as discussed previously. At the opposite, ΔN_d increases for Ti and W. This is a consequence of partially filled d-block, since electronic excitation depopulates both spbands and the bottom part of the d-band and populates the top part of the d-band. At T_e above $5 \times 10^4 \rm K$, electrons from semicore states also contribute to the population of the d-block. The depopulation reaches 0.3 and 0.4 electrons for 3p-semicore electronic states of Ti and 4f-semicore electronic states of W respectively at $10^5 \rm K$. Consequently, the total number of d-electrons increases in agreement with a strengthening of the electronic screening at least up to $5 \times 10^4 \rm K$, where the depopulation of semicore states seems to moderate the effect, as we can see on Fig. 2 with a decrease of shifts and width changes. Finally, the behavior of Al is particular with an increase of N_d and no effects on the density of states. This is related to the occupation of the 3d-band which has similar main quantum number than sp-ones and does not contribute to any electronic localization.

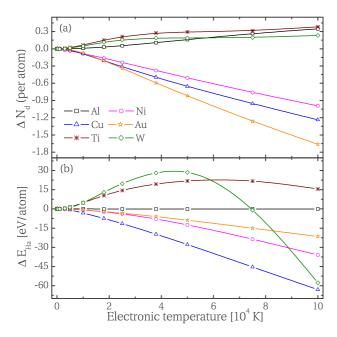


FIG. 3. (color online). Changes of the number of *d*-electrons (a) and changes of the Hartree energy (b) with respect to the electronic temperature.

However, DOS angular-momentum projection methods suffer from some drawbacks. Firstly, they are performed on spheres centered on atoms and there is always some intersphere informations lost during the process. Consequently, some electronic states and some electrons are not accounted for. Secondly, projections on angularmomentum do not allow distinctions between 3d, 4d or 5d bands. Then, the number of d-electrons computed can be the summation of electrons from localized (n-1)dband with nd or even (n+1)d delocalized bands. Thus, the variation of d-electron numbers has some uncertainties, but still provides information about trends. In order to get a more precise perspective of how electronic screening is affected by ΔN_d , we rely on Hartree energy. The changes of Hartree energies with respect to T_e are plotted in Fig. 3b. We recall that this energetic term is the Coulomb repulsive self-energy of the electronic density: $E_{Ha} = \frac{1}{2} \iint \frac{n(r)n(r')}{|r-r'|} dr dr'$. It corresponds to the global electron-electron interaction. In a perfectly homogeneous spatial distribution, this quantity would reach a minimum value, however, constrained by the electronic structure, electrons are not homogeneously distributed. Specifically, semicore states and localized part of d-bands strongly localize electrons, which generates an electronic screening of the nucleus. Variations of the electronic occupation of these electronic states with T_e impact Hartree energies, which can be related to a change of electronic screening. Thus, the evolution of ΔE_{Ha} with T_e is an indicator for the gain or the loss of electronic localization. This will be mainly the consequence of N_d changes due to the particular localization of the d-band we discussed above. The evolution of ΔE_{Ha} also reflects the change of electronic screening of the ions. On Fig. 3, we can notice a good correlation between ΔN_d and ΔE_{Ha} with T_e at least up to temperatures of 5×10^4 K. When the number of d-electrons decreases there is a loss of electronic localization. This leads to a decrease of E_{Ha} which signals a decrease of electronic screening. The opposite phenomenon occurs when the N_d increases, with a gain of electronic localization leading to an increase of E_{Ha} correlated to an increase of electronic screening. Finally, ΔE_{Ha} of Al remains roughly equal to zero, while the electronic occupation of high energy bands increases. It confirms that high energy bands, including d-bands, are sufficiently delocalized to be considered as uneffective on electronic localization.

From E_{Ha} and N_d changes, some unexpected behaviors are also observed. Firstly, ΔN_d is correlated to ΔE_{Ha} in the case of Cu and Ni. The stronger is the decrease of ΔN_d , the stronger is the decrease of ΔE_{Ha} . However, this rule is no longer available when considering Au. This is due to the fact that d-electrons belong to the 5d-orbitals in the case of Au whereas they belong to 3d-orbitals in the case of Cu and Ni. Associated to more diffuse orbitals, d-electrons of Au are already less localized than those of Cu and Ni, and it leads to a lower loss of localization when d-band is depopulated with the increase of T_e . In other words, ΔE_{Ha} is lowered in the specific case of Au since its d-electrons are already less localized. Secondly, ΔE_{Ha} is not correlated to ΔN_d in case of Ti and W at electronic temperature higher than 5×10^4 K. Whereas the number of d-electrons still increases, the Hartree energy decreases, with a particularly strong decrease for W. This is attributed to the electronic depopulations of semicore electronic states that occur at high T_e as discussed above. The strong evolution of Hartree energy for W originates from the strong change of electronic screening generated by the depopulation 4f-electrons highly localized. We assume here that semicore electrons are fully thermalized with valence electrons even if semicore thermalization timescales are difficult to estimate. Being low in energies, these semicore states are not directly excited by laser irradiation and thermalization time is dependent on electronelectron collision frequency.^{11,33} At 10⁵K, Fisher *et al.*³³

estimate about 1-10 sucessfull impact probabilities during irradiation timescale, for binding energies of semicore electronic states similar to the ones considered here. This suggests a short thermalization time but accurate description is beyond the scope of the present work.

Generally speaking, we note a relative good agreement between ΔN_d and ΔE_{Ha} on one side, and $\Delta \varepsilon_d$ and ΔW_d on the other side. For Ni, Cu and Au, the decrease of ΔN_d leads to a loss of electronic localization that engenders a decrease of ΔE_{Ha} . The effect can be related to the decrease of the electronic screening and thus to the increase of the global electron-ion effective potential that shifts electronics states of these metals toward lower energies. This shift applies non-homogeneously on the d-block since bottom d-block is less affected by depopulation and thus by changes of electronic screening than the top part, as can be seen on Fermi-Dirac distributions on Fig. 1(b-d). As a result the d-block is shrinked, and $\Delta \varepsilon_d$ and ΔW_d decrease. Shifts also apply to electronic states of higher energies, as shown for Cu on Fig. 4(a,b). For Ti and W, the increase of ΔN_d leads to an increase of ΔE_{Ha} . The corresponding gain in electronic localization produces a stronger electronic screening. Then, the electron-ion effective potential becomes less attractive and bands are shifted toward higher energies. It also applies inhomogeneously to the d-block with its bottom states less affected by changes of electronic population than its top states, as can be seen on Fermi-Dirac distributions on Fig. 1(e,f). As a consequence, the d-block extends and is shifted toward higher energies, and $\Delta \varepsilon_d$ and ΔW_d increase. Higher energy electronic states are also affected by this increase of electronic screening, as we can note with the shift of other bands toward higher energies for Ti on Fig. 4(c,d). This discussion synthesizes T_e effects on DOS for a range of representative metals, with thus various possible impact on electronic properties.

B. Electronic distributions

As discussed above, the electronic distribution is ensured by the Fermi-Dirac function characterized by the electronic chemical potential $\mu(T_e)$. As already showed by Lin et al., 19 the electronic chemical potential exhibits strong variations, depending on the material studied. More precisely, these variations are related to the balance of the electronic state distributions from both sides of the Fermi energy ε_F , on an energy range depending on the electronic temperature. In the present calculations, the dependence of the DOS on T_e produces important shifts of the d-block. Since the d-block concentrates electronic states, $\mu(T_e)$ is also strongly affected by these shifts. In Fig. 5, the relative changes of the electronic chemical potential is shown for all studied materials. In the case of Ni, Cu and Au, the DOS on the left side of ε_F is higher than the right side, due to the presence of the dblock. As a consequence, when an electronic temperature

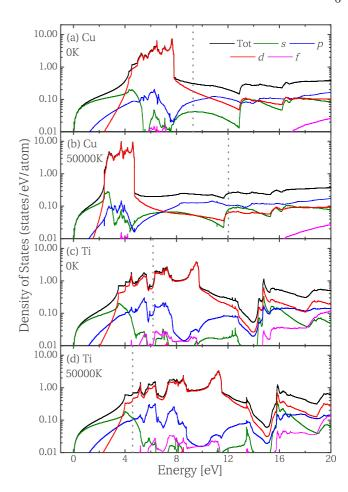


FIG. 4. (color online). Evolution of the total DOS and spdf-components of the DOS for Cu at 0K (a) and 5×10^4 K (b), and for Ti at 0K (c) and 5×10^4 K (d). Dashed lines correspond to Fermi levels.

is applied, the chemical potential moves toward higher energies. However, the shift of the d-block toward lower energies rapidly leads to a saturation of the displacement of $\mu(T_e)$, followed by a decrease at high temperature. On the contrary, for Al and Ti and W, the density of states on the left side of ε_F is lower than on its right side and the Fermi level moves toward lower energies.

One important observation has to be made here. Previous works¹⁹ reported evolutions of T_e dependent properties computed from DOS performed at T_e =0K. In the present case, this approach takes into consideration the relaxion of DOS with T_e , and changes in the electronic structure are impacting the electronic chemical potential. As a general note, one can observe that trends are similar between the temperature evolution of μ derived from T_e dependent DOS and μ originating from T_e = 0K DOS. The agreement is very good in the case of Al, that we can attribute to weak changes of its electronic structure with T_e . However, in case of Ni, Cu and Au, the increase of μ is lowered in T_e dependent DOS situation, a difference that is due to the shift of the d-block with T_e . Since the d-block is the main electron reservoir, when it is shifted

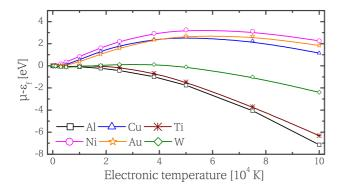


FIG. 5. (color online). Electronic chemical potential evolution with the electronic temperature for all studied metals.

toward lower energies, the electronic chemical potential accounts in its evolution and its displacement tends to follow. This implies a lower shift at high energies, with a decrease which is strong compared to $T_e = 0 \text{K DOS}$. In the case of Cu for example, at $5 \times 10^4 \text{K}$, μ from T_e dependent DOS is decreased by 2 eV compared to μ from $T_e = 0 \text{K DOS}$. For W and Ti, the decrease of μ is also lowered in T_e dependent DOS, which is attributed to the shift of the d-block toward higher energies, which is accommodated by μ . This indicates the importance of considering T_e effects on band structure while regarding the evolution of electronic populations, with direct consequences on the determination of free electron numbers.

IV. FREE ELECTRON NUMBERS

The number of free electrons is a quantity difficult to define since the quality of being "free" is elusive. In metals, electrons are implicitly considered as free if they belong to orbitals having the highest main quantum number in the atomic electronic configuration (EC).³⁴ For example, EC of Al and Cu are respectively $3s^23p^1$ and $3d^{10}4s^1$, and their corresponding number of free electrons are 3 and 1, respectively. The highest main quantum number is chosen as it characterizes the diffuse and overlapping nature of the orbitals. Hence, electrons belonging to those orbitals are assumed to be free of moving in a large space and by extension in the whole metal, with trajectories limited by collisions and with parabolic dispersion laws. However, the use of atomic electronic configurations induces a degree of incertitude when applied to condensed phases. In addition, N_e determined from EC does not allow any change while T_e increases. As a consequence, and motivated by the necessity of giving a certain evaluation of the free electron quantity, we computed the number of free electrons directly from the electronic structures of metals.

In order to improve the determination of N_e , we have to distinguish electrons belonging to localized states (assumed to be non-free) from those belonging to delocalized states (considered as free). For this, it is important to determine which are the localized states in the density of states. d-orbitals from electronic configuration of transition metals defined by $(n-1)d^x n s^y$ are less diffuse than sp-orbitals due to lower main quatum number. Consequently, they overlap less and thus interact less than sporbitals. The resulting d-bands produce a characteristic d-block of very high density of electronic states. At the opposite, sp-bands are delocalized and generate sp-bands of low density with a square root distribution, similar to Al (see Fig. 1). The difference of density between localized d-block and delocalized sp-bands is large and it is then easy to distinguish them in the DOS. Using a method to remove localized states from the DOS, one can now compute free electron numbers according to the previous description, i.e. electrons occupying delocalized electronic states only. Then, the number of free electrons is given by the integration of the DOS weighted by the Fermi-Dirac distribution, according to:

$$N_e = \int_0^\infty g_{deloc}(\varepsilon, T_e) f(\varepsilon, \mu, T_e) d\varepsilon, \qquad (2)$$

with g_{deloc} being the delocalized part of the density of states only.

To remove localized states from the DOS, several methods can be used. One of the most simple implies to fit the density of states to a curve having a square root shape, as this will artificially remove the high density of states of the d-block.³⁵ The square root shape is chosen since it is the distribution of the density of electronic states adopted by a free electron like metal, as observed for Al on Fig. 1a. Considering the electronic structure of d-band metals, square root shape is thus a criteria for indentifying delocalized states. Here, in order to keep all DOS subtleties, this square root fit is only used to replace the d-block. Once realized, we consider that we generated a DOS of delocalized states, that can be written as:

$$g_{deloc}(\varepsilon) = g(\varepsilon) - [g(\varepsilon) - \alpha \sqrt{\varepsilon}]_{dblock},$$
 (3)

where $\alpha\sqrt{\varepsilon}$ is the fit of the DOS, but the correction is only applied to the energy range containing the d-block. By proceeding that way, a small part of d-electrons also contributes to the free electron number. We assume that a small part of the d-band can be considered as delocalized too. The analysis of Hartree energies (Fig. 3b) already showed that some d-electrons are less localized than others (case of Au 5d-electrons versus case of 3d-electrons of Ni and Cu). Moreover, the d-band is not restricted to the very localized d-block, as shown in Fig. 4. Part of it easily matches a square root distribution of electronic states, indicating non-negligible overlaps and interactions between d-components, in a similar way to what is observed with sp-components. Finally, as previously discussed, d-bonds are mainly weak and non-directional, 32

thus it would not be surprizing that, despite a strong localization character, part of d-electrons have an ability to be mobile.

Once they are only made of delocalized states, the DOS can now be integrated and N_e can be deduced. The number of free electrons per atom for all considered metals is presented in Fig. 6. It shows strong variations as T_e increases, exept in the case of Al, where this number remains constant with $N_e = 3.0$ free electrons per atom. This is an expected free electron behavior since excited electrons are leaving delocalized states to reach delocalized states. For Ni, Cu and Au, the localized d-block can be considered as a reservoir of non-free electrons susceptible to be depopulated with T_e , depending on the relative location of the Fermi energy. Then, non-free electrons from the localized d-block reach delocalized states and become free, which leads to an increase of N_e with T_e . The behavior is more complex in the case of Ti and W. The partially filled d-blocks play an ambivalent role, with, on one side, empty localized electronic states that trap excited free electrons from sp-bands. On the other side, non-free electrons from the localized d-block that move toward higher energy and delocalized states, and become free. As a consequence, N_e remains constant or slightly decreases at low electronic temperature. At the end, it still increases, but with a lag compare to Ni, Cu and Au.

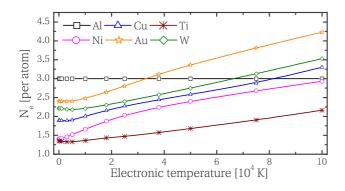


FIG. 6. (color online). Evolution of the number of free electrons per atom (N_e) with the increase of T_e , for the considered metals.

The typical values of N_e deduced only from electronic configurations of isolated atoms are independent on the electronic temperature. They are provided in Table II alongside with the N_e obtained by the present approach at 0K. As already mentioned, we obtained a good agreement in case of Al since the electronic structure is only made of delocalized states and thus N_e remains constant and equal to the number of electrons from EC. However, differences can be large with respect to other metals, especially since electronic structure of condensed phases allows the transfer of electrons between bands. They also come from the fact that we considered the d-band as partially delocalized. We observed that the free electron numbers calculated here approach values from other

estimations.^{10,36} In case of Au, the present N_e is higher than the value typically used. This is attributed to different Fermi energies, almost twice higher in our case (10.2 eV) than the value generally considered in the litterature (5.5 eV).³⁴ It should also be noted that prior hypothesis concerning the charge density led to compensating corrections on other electron parameters related to classical models (Drude), via e.g. the effective mass used for Au.³⁷

TABLE II. Number of free electrons, from Ref. [34] and from this work obtained at $T_e=0{\rm K}.$

$\overline{N_e}$	Al	Ni	Cu	Au	Ti	W
Ref. [34]	3	2	1	1	2	2
This work	3.0	1.4	1.9	2.4	1.4	2.2

V. ENERGETIC AND TRANSPORT PARAMETERS

In order to investigate to what level the band structure dependence on the excitation degree (via T_e) affects macroscopic transient characteristics and physical quantities, we evaluated thermodynamic properties of electrons when T_e differs from T_i . Such excitation character corresponds to ultrashort pulse laser irradiation of metal free surfaces, where the spatio-temporal evolution of the electron distribution and its return to equilibrium is calculated by a Boltzmann formalism¹⁸ or by the two temperature model (electronic thermalization assumed). We recall that the TTM describes the energy evolution of electrons and ions subsytems using two diffusion equations coupled by an electron-phonon transfer term. ¹³ The electronic thermal energy gain is connected to the temperature by the electron specific heat C_e . An accurate evaluation of this property is crucial in laser-matter interaction simulations since it provides a correct estimate of the rise of temperature in the electron system. TTM enables to take into account nonequilibrium effects on the kinetics of the material when it is included in classical molecular dynamics simulations or in two temperatures hydrodynamics approaches. 6,38,39 The electronic contribution to P_e results directly from the electron heating, depending thus on T_e but also on the density of states. Consequently, swift matter dynamics start especially due to the pressure gradient generated in the electron system. The key parameters to correctly reproduce the ultrafast nonequilibrium evolution of the material are then based on an electronic equation of states, connecting electronic specific heat C_e and pressure P_e with electron density n_e and temperature. C_e and P_e are generally derived from the thermodynamic properties of an ideal Fermi gas. 40-43 This work allows to insert the subtle effects of DOS modifications allowing more accurate perspectives. Transport properties, i.e. electronic thermal and electrical conductivity and electron-phonon coupling strength are also important to complete the kinetic equations but

they are beyond the scope of this paper and will be only briefly mentioned. We will focus here on the influence of band structure evaluation on electronic thermodynamic properties.

The electron specific heat of metals can be derived with respect to the electronic temperature by $C_e = \partial U_e / \partial T_e$, where U_e is the internal energy of the electron system. The evolution of the specific heat under electronic excitation is shown in Fig. 7 where several typical behaviors are observed. For Al, C_e rapidly saturates to the lowest value of all other considered metals. The rest of metals remain far from saturation and reach much higher values than Al. For W and Ti, C_e exhibits a first leveling from 10^4 K to 4×10^4 K and restarts to increase at higher temperatures. At low and intermediate T_e a relatively good agreement is found with those obtained from $g(\varepsilon)$ evaluated at 0K, where $[\partial g(\varepsilon)/\partial T_e]_V$ is neglected.¹⁹ For transition metals, increasing discrepancies appear at higher temperatures, mainly due to shifts of the d-block that are highly affected by T_e increase. As expected, the temperature dependence of C_e is linear at low electronic temperature and tends to saturate for high T_e toward the nondegenerate limit $3/2n_{el}k_b$, where n_{el} includes both free electrons and part of d-electrons. As already mentioned by Lin et al., 19 thermal excitation from the d-band results in a positive deviation of C_e from the linear temperature dependence. Similar results are obtained with our temperature dependent calculations, with an additional deviation resulting from excitation of semicore electrons in case of Ti and W and high T_e .

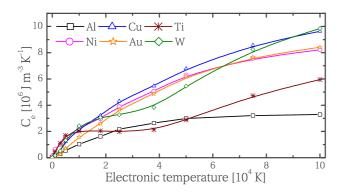


FIG. 7. (color online). Evolution of the electronic heat capacity with respect to the electronic temperature for the studied metals.

The electronic pressure P_e is determined by the derivative of the free energy F with respect to volume as $P_e = \partial F/\partial V = \partial U_e/\partial V - T_e\partial S/\partial V$, where S is the entropy of the system. The last term corresponding to the entropy contribution to the pressure has been shown to be largely dominant in this range of T_e . At P_e evolution for the different metals is plotted in Fig. 8 and shows that P_e increases rapidly as T_e^2 for low excitation then scales as T_e for higher temperatures. At $2.5 \times 10^4 \rm K$, the electronic pressure is in the order of tens of GPa, and exceeds

100 GPa at $5 \times 10^4 \text{K}$ for all metals except Al. Finally, at 10^5K more than 300 GPa are reached in case of Ni, Cu, Au and W while it approaches a level of 200 GPa in case of Al and Ti. The fast increase of the electronic pressure is of interest since it is likely impacting the stability or the properties of materials and their evolution upon excitation, notably the initial steps of the thermodynamic trajectories. This strong increase of P_e with T_e comes from the occupation of the high energy states by the electrons, which is governed by the electronic structure and by entropic changes with the electronic temperature.

In order to exhibit band structure effects and to test our free electron approach, we renormalized P_e with respect to free electron gas pressure limit $n_e k_b T_e$. The ratio is plotted in the inset of Fig. 8. At low electronic temperatures, degeneracy and band structure effects are dominating and the curves are far from the value of unity, that would characterize an ideal non-degenerated electron gas behavior. However, at higher electronic temperatures, curves tend to saturate at the value of 1.0, which indicates that the free electron numbers we have derived are consistently characterizing the electronic pressure of the system. This asymptotic behavior is not achieved using constant values of n_e given by Ref. [34]. On an other hand, the effect of the entropy contribution on the renormalized P_e is enhanced. The entropy contribution reflects the electronic disorder centered around the Fermi level. It comes from a compromise between the number of available electronic states and the number of electrons allowed to fill these states. In this context, when the Fermi level is within the d-block, the entropy effect is stronger, as for Ti and W, than when it is located somewhere else in the DOS (as in the case of Ni, Cu, Au). Al shows the lowest renormalized values due to lowest density of states.

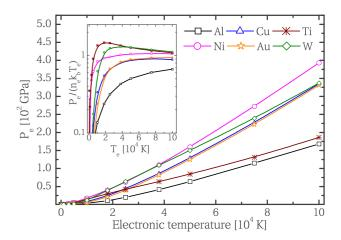


FIG. 8. (color online). Evolution of the electronic pressure with the electronic temperature for all the studied elements. Inset: renormalization of P_e with respect to the free electron gas pressure limit $n_e k_b T_e$.

Based on these results, an equation of states of the electron system can be constructed, including the interactions with a static array of positive ions but neglecting interactions with phonons. To predict laser light absorption, subsequent material heating and eventual phase transitions, the transport model should take into account the observed changes in band structure. In a first approach, transport properties can be estimated based on classical formulas but including the number of free electrons evolution with T_e . In this way, k_e conductivity can be estimated roughly based on the relation derived from the kinetic equation between the electron capacity and k_e . ⁴⁵ If τ_e is the relaxation time between collisions and v_e the average electron velocity, then the mean free path $l_e = v_e \tau_e$ allows to make the standard connection which writes $k_e(T_e) = \frac{1}{3}C_e(T_e)l_ev_e$. Concerning the laser absorption, insights from the classical formalism of an electron in an optical electric field, i.e. the Drude-Lorentz model, can also be obtained from the calculated properties. Whereas the energy levels and their own occupation define the response of the material to applied optical fields, it is possible to describe the dielectric function by intraband and interband contributions. The optical properties are related to the structure and the electronic configuration of the material and the interband is highly sensitive to the DOS derived in section III. On the other hand, the intraband part (Drude) only depends on the number of free carrier per atom and on an effective time τ as $\sigma = n_e e^2 \tau / m(1 - i\omega \tau)$, where ω is the laser pulsation. In this way, it becomes possible to make reasonable deductions about excitation when optical property changes are measured. 46 These insights could become more accurate if we consider informations given by the electronic configuration, with new approximations in this case. 47 Simpler models based on n_e and interband transition from filled to empty states could be useful as a complementary approach, with nevertheless a lower accuracy.

VI. CONCLUSION

In the present study, T_e dependent density functional calculations were performed on a representative range of metals: Al, Ni, Cu, Au, Ti and W, with simple and transition character. Electronic temperatures from 10^{-2} to 10^5 K were used to evaluate or compute electronic properties in nonequilibrium conditions.

In a first step DOS modifications with T_e are discussed. It is shown that almost all bands are affected by energy shifts, but the most affected states are those involving the localized part of the d-band which characterizes the transition metals. Shifts towards lower energies and shrinking are observed for filled or almost filled d-block metals, illustrated by Ni, Cu and Au. Shifts towards higher energies and extensions for partially filled d-block, with Ti

and W as examples. All these modifications are explained by evolutions of electron-ion effective potential that result from variation of the electronic screening generated by changes of the electronic occupation of the localized d-block. This was validated by two consistent approaches, the evolution of the number of d-electrons and the modification of the Hartree energies with T_e .

Changes of the DOS with electronic temperatures impact electronic properties, like the electronic chemical potential and the electronic heat capacities that are discussed and compared to previous calculations performed at $T_e=0{\rm K}$. A good agreement is obtained at low and intermediate temperatures, while an increasing discrepancy is observed when shifts within the electronic structures become stronger at high temperatures. The concept of electronic pressures is also addressed, with pressures rapidly reaching high values, of tens or hundreds of GPa, questioning material stability as T_e increases.

Free electron numbers, dependent on the electronic temperature, are also computed from DOS. They are defined as belonging to delocalized states characterized by density of states having a square root energy dependence. As expected, for a free electron like metal as Al, this number remains constant. However, N_e always increases for transition metals, with specific behaviors depending of the filling degree of the d-block. Ni, Cu and Au exhibit a N_e that rapidly increases with T_e while a lag is observed for Ti and W, with an increase at higher temperatures. At high temperatures, these free electrons numbers are found consistent with P_e in an ideal gas limit.

Finally transport properties were addressed via the evolution of the electronic heat capacity and the electronic pressure with T_e . The electronic heat capacity links the quantity of absorbed energy to the electronic temperature, giving access to the number of free electrons. On the other hand, the rapidly growing electronic pressure may impact phase stabilities. Both are crucial properties, since significant deviations of the thermophysical properties of metals from the commonly used approximations may have important practical implications in ultrashort laser material processing applications.

VII. AKNOWLEDGMENTS

We acknowledge Marc Torrent for providing efficient PAW atomic data. This work was supported by the ANR project DYLIPSS (ANR-12-IS04-0002-01) and by the LABEX MANUTECH-SISE (ANR-10-LABX-0075) of the Université de Lyon, within the program "Investissements d'Avenir" (ANR-11-IDEX-0007) operated by the French National Research Agency (ANR). Part of the numerical calculations has been performed using resources from GENCI, project gen7041.

^{*} jean.philippe.colombier@univ-st-etienne.fr

P. Balling and J. Schou, Rep. Prog. Phys. **76**, 036502 (2013).

- ² A. Cavalleri, Science **318**, 5851, 755 (2007).
- ³ E. G. Gamaly, Phys. Rep. **508**, 91-243 (2011).
- ⁴ M. E. Povarnitsyn, K. V. Khishchenko, and P. R. Levashov, Appl. Surf. Sci. **255**, 5120 (2009).
- ⁵ V. Recoules, J. Clérouin, G. Zérah, P.M. Anglade, and S. Mazevet, Phys. Rev. Lett., 96 055503 (2006).
- ⁶ J.P. Colombier, F. Garrelie, N. Faure, S. Reynaud, M. Bounhalli, E. Audouard, R. Stoian, and F. Pigeon, J. Appl. Phys. 111, 024902 (2012).
- ⁷ P. Lorazo, L. J. Lewis, and M. Meunier, Phys. Rev. B **73**, 134108 (2006).
- ⁸ J.P. Colombier, P. Combis, E. Audouard, R. Stoian, New J. Phys. **14**, 013039 (2012).
- ⁹ V. V. Zhakhovsky, M. M. Budzevich, N. A. Inogamov, I. I. Oleynik, and C. T. White, Phys. Rev. Lett. **107**, 135502 (2011).
- ¹⁰ S.E. Kirkwood, Y.Y. Tsui, R. Fedosejevs, A.V. Brantov, V.Yu. Bychenkov, Phys. Rev. B 79, 144120 (2009).
- ¹¹ B. Y. Mueller and B. Rethfeld, Phys. Rev. B 87, 035139 (2013)
- M. I. Kaganov, I. M. Lifshitz, and L. V. Tanatarov, Relaxation between electrons and crystalline lattices, Sov. Phys. JETP 4, 173 (1957).
- ¹³ S. I. Anisimov, B. L. Kapeliovich, and T. L. Perel'man, Sov. Phys. JETP 39, 375 (1974).
- ¹⁴ C.-K. Sun, F. Vallee, L. Acioli, E. P. Ippen, and J. G. Fujimoto, Phys. Rev. B 48, 12365 (1993).
- W. S. Fann, R. Storz, H. W. K. Tom, and J. Bokor, Phys. Rev. Lett. 68, 2834 (1992).
- ¹⁶ X. Y. Wang, D. M. Riffe, Y. S. Lee, and M. C. Downer, Phys. Rev. B **50**, 8016 (1994).
- ¹⁷ T. Ao, Y. Ping, K. Widmann, D. F. Price, E. Lee, H. Tam, P. T. Springer, and A. Ng, Phys. Rev. Lett. **96**, 055001 (2006).
- ¹⁸ B. Rethfeld, A. Kaiser, M. Vicanek, and G. Simon, Phys. Rev. B **65**, 214303 (2002).
- ¹⁹ Z. Lin, L. V. Zhigilei, and V. Celli, Phys. Rev. B **77**, 075133 (2008).
- ²⁰ P. Hohenberg, and W. Kohn, Phys. Rev. **136**, 864 (1964).
- ²¹ W. Kohn, and L. J. Sham, Phys. Rev. **140**, 1133 (1965).
- ²² X. Gonze, J.-M. Beuken, R. Caracas, F. Dutraux, M. Fuchs, G.-M. Rignanese, L. Sindic, M. Verstraete, G. Zerah, F. Jollet, M. Torrent, A. Roy, M. Mikami, Ph. Ghosez, J.-Y. Raty, and D. C. Allan, Comput. Mater. Sci. 25, 478 (2002).
- ²³ X. Gonze, G.-M. Rignanese, M. Verstraete, J.-M. Beuken, Y. Pouillon, R. Caracas, F. Jollet, M. Torrent, G. Zerah, M. Mikami, Ph. Ghosez, M. Veithen, J.-Y. Raty, V. Olevano, F. Bruneval, L. Reining, R. Godby, G. Onida, D.R. Hamann, and D.C. Allan, Zeit. Kristallogr. 220, 558 (2005).
- ²⁴ X. Gonze, B. Amadon, P.-M. Anglade, J.-M. Beuken, F. Bottin, P. Boulanger, F. Bruneval, D. Caliste, R. Caracas, M. Cote, T. Deutsch, L. Genovese, Ph. Ghosez, M. Giantomassi, S. Goedecker, D.R. Hamann, P. Hermet, F. Jollet, G. Jomard, S. Leroux, M. Mancini, S. Mazevet,

- M.J.T. Oliveira, G. Onida, Y. Pouillon, T. Rangel, G.-M. Rignanese, D. Sangalli, R. Shaltaf, M. Torrent, M.J. Verstraete, G. Zerah, and J.W. Zwanziger, Comput. Phys. Commun. **180**, 2582 (2009).
- 25 P. E. Blochl, Phys. Rev. B ${\bf 50},\,17953$ (1994).
- ²⁶ G. Kresse and D. Joubert, Phys. Rev. B **59**, 1758 (1999).
- ²⁷ M. Torrent, F. Jollet, F. Bottin, G. Zerah, and X. Gonze, Comput. Mater. Sci. 42, 337 (2008).
- ²⁸ J. P. Perdew, K. Burke, and M. Ernzerhof, Phys. Rev. Lett. **77**, 3865 (1996).
- ²⁹ J. P. Perdew, and Y. Wang, Phys. Rev. B **45**, 13244 (1992).
- ³⁰ H. J. Monkhorst, and J. D. Pack, Phys. Rev. B **13**, 3865 (1976).
- 31 D. A. Papaconstantopoulos, Handbook of the Band Structure of Elemental solids (Plenum Press, New York, 1986).
- ³² A. V. Ponomareva, E. I. Isaev, Yu. Kh. Vekilov, and I. A. Abrikosov, Phys. Rev. B 85, 144117 (2012)
- ³³ D.V. Fisher, Z. Henis, S. Eliezer and J. Meyer-Ter-Vehn, Laser Part. Beams 24, 81-94, (2006).
- ³⁴ N. W. Ashcroft and N. D. Mermin, Solid State Physics (Holt, Rinehart and Winston, New York, 1976).
- ³⁵ P.A. Loboda, N.A. Smirnov, A.A. Shadrin, and N.G. Karlykhanov, High Energy Density Phys. 7, 4, 361-370 (2011).
- W. Ebeling, A. Förster, V. Fortov, V. Griaznov, and A. Polishchuk: Thermophysical Properties of Hot Dense Plasmas (Teubner, Stuttgart 1991).
- ³⁷ N.A. Inogamov, S.I. Ashitkov, V.V. Zhakhovskii, Yu.V. Petrov, V.A. Khokhlov, M.B. Agranat, S.I. Anisimov, K. Nishihara, P.S. Komarov, Abstr. of XXIV Int. Conf. on Interaction of Intense Energy Fluxes with Matter, Elbrus, Kabardino-Balkaria, Russia, p.22-23 (2009).
- ³⁸ N.A. Inogamov, Yu.V. Petrov, V.V. Zhakhovsky, V.A. Khokhlov, B.J. Demaske, S.I. Ashitkov, K.V. Khishchenko, K.P. Migdal, M.B. Agranat, S.I. Anisimov, V.E. Fortov, I.I. Oleynik, AIP Conf. Proc. **1464**, 593-608 (2012).
- ³⁹ Z. Lin, R. A. Johnson, and L. V. Zhigilei, Computational study of the generation of crystal defects in a bcc metal target irradiated by short laser pulses, Phys. Rev. B 77, 214108, (2008).
- ⁴⁰ R. M. More, K. H. Warren, D. A. Young, and G. B. Zimmerman, Phys. Fluids 31, 3059 (1988).
- ⁴¹ L. Jiang, and H.-L. Tsai, J. Heat Transfer 127, 1167 (2005).
- ⁴² J. P. Colombier, P. Combis, F. Bonneau, R. Le Harzic, and E. Audouard, Phys. Rev. B 71, 165406 (2005).
- ⁴³ K. Eidmann, J. Meyer-ter-Vehn, T. Schlegel, and S. Hüller, Phys. Rev. E 62, 1202 (2000).
- ⁴⁴ S. Khakshouri, D. Alfe, and D.M. Duffy, Phys. Rev. B **78**, 224304 (2008).
- ⁴⁵ Y.V. Petrov, N.A. Inogamov, K.P. Migdal, JETP Lett., 97(1), 20-27 (2013).
- ⁴⁶ J. P. Colombier, P. Combis, E. Audouard, and R. Stoian, Phys. Rev. E **77**, 036409 (2008).
- ⁴⁷ Z. Chen, B. Holst, S. E. Kirkwood, V. Sametoglu, M. Reid, Y. Y. Tsui, V. Recoules, and A. Ng, Phys. Rev. Lett. **110**, 135001 (2013).